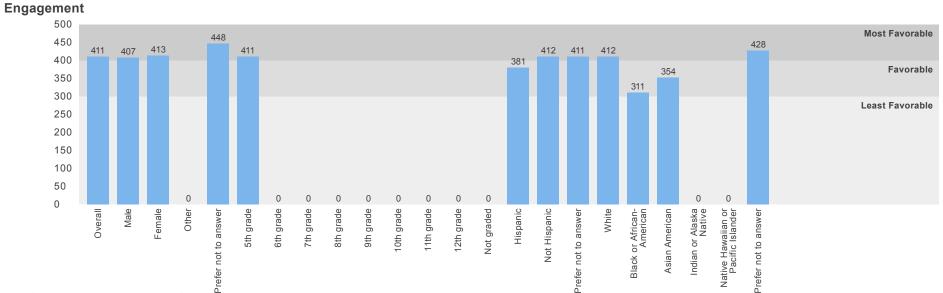
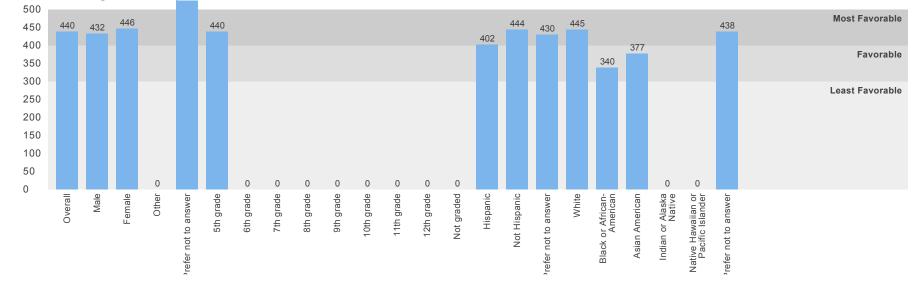


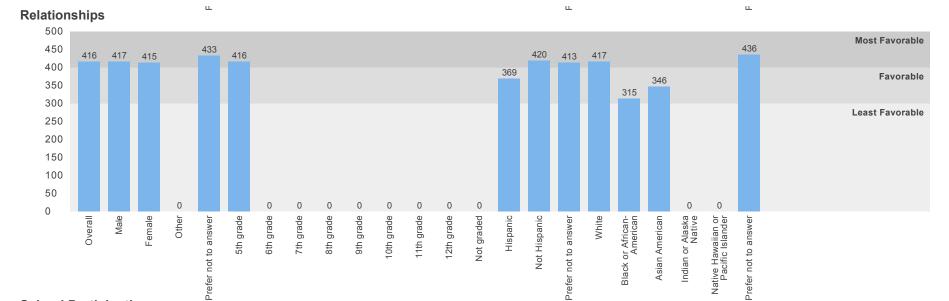
EAGLE ES Scale Scores by Demographic



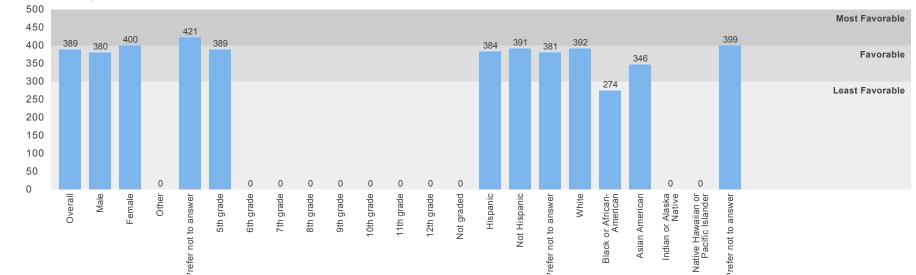
## Cultural and Linguistic Competence



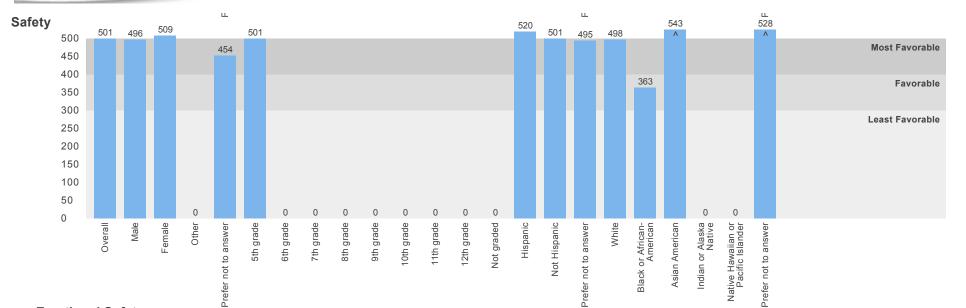




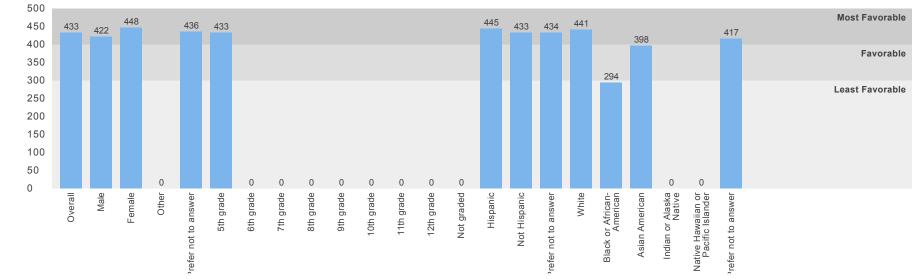




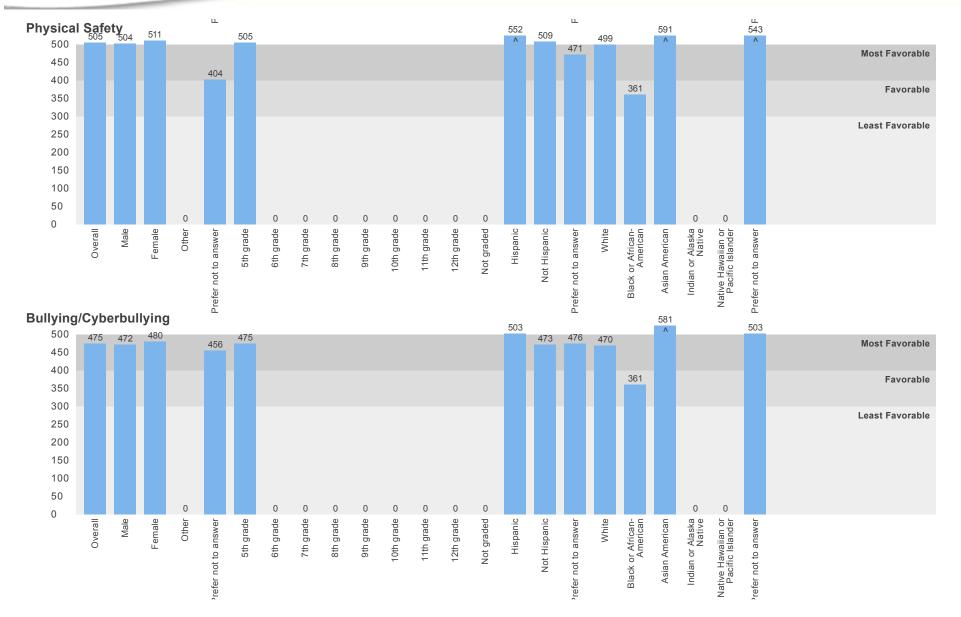




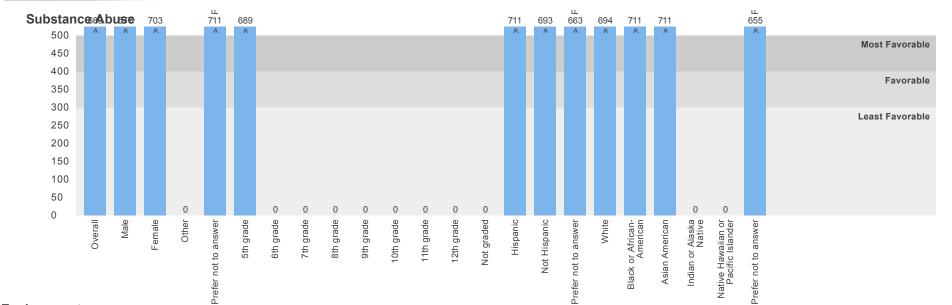




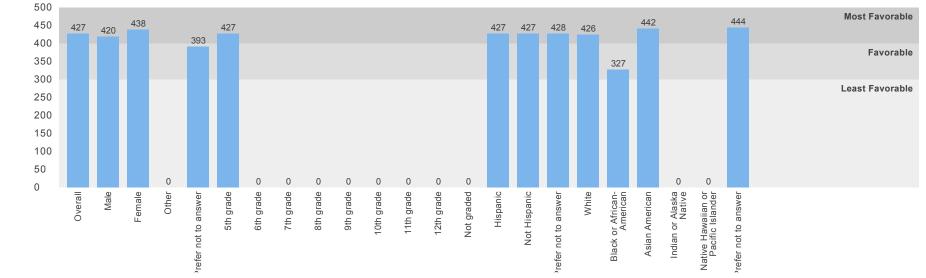








## Environment





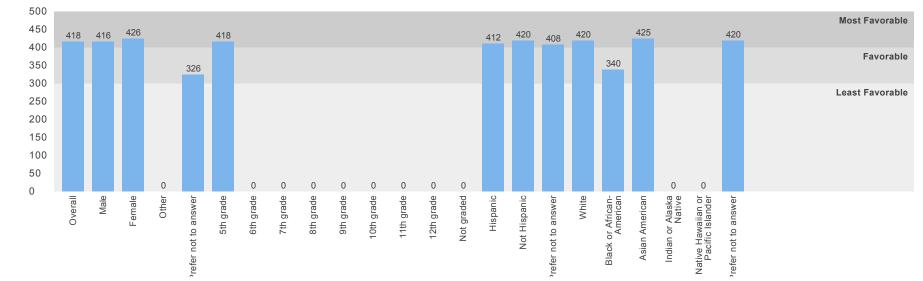
ш

**Physical Environment** 500 Most Favorable 451 450 423 420 413 411 405 411 405 403 391 400 377 Favorable 350 309 300 Least Favorable 250 200 150 100 50 0 0 0 0 0 0 0 0 0 0 0 7th grade 8th grade 9th grade 6th grade 11th grade Female Other Hispanic White Overall Male 5th grade 10th grade 12th grade Not graded Not Hispanic Prefer not to answer Black or African-American Asian American Indian or Alaska Native Native Hawaiian or Pacific Islander Prefer not to answer Prefer not to answer

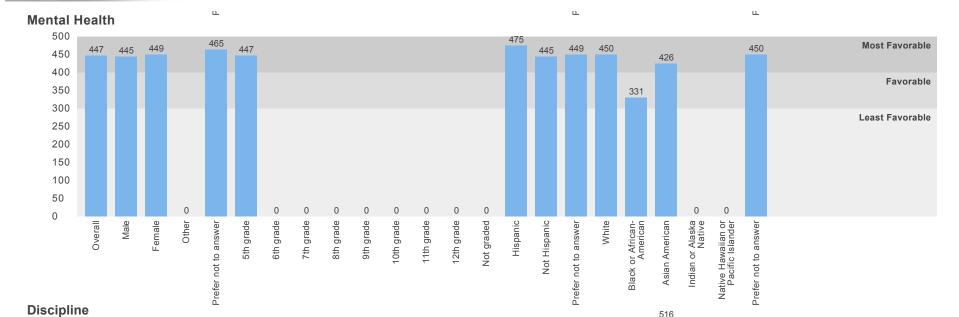
ц

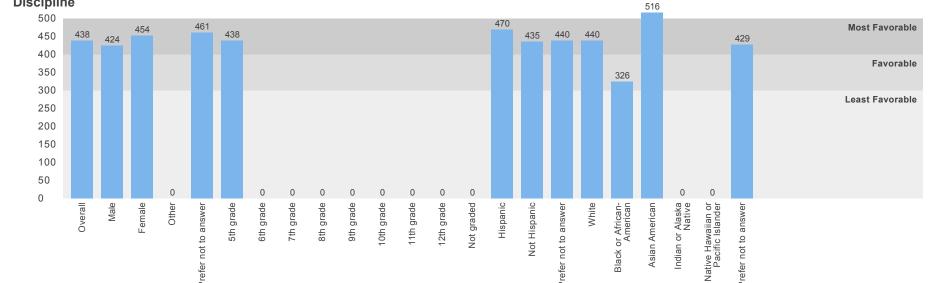
Ц

## Instruction Environment











ш

## Number of Submissions: 45The top percentage is for this school, the bottom is for the district

ш

ш

	Male	Female	Other	Prefer not to answer
Are you male or female?	56%	42%	0%	2%
	48%	47%	2%	3%

	5th grade	6th grade	7th grade	8th grade	9th grade	10th grade	11th grade	12th grade	Not graded
What grade are you currently in at this school?	100%	0%	0%	0%	0%	0%	0%	0%	0%
	13%	13%	14%	13%	14%	10%	10%	11%	0%

	Hispanic	Not Hispanic	Prefer not to answer
Are you of Hispanic or Latino origin?	4%	80%	16%
	6%	84%	10%

	White	Black or African- American	Asian American	Indian or Alaska Native	Native Hawaiian or Pacific Islander	Prefer not to answer
What is your race?	80%	2%	2%	0%	0%	16%
	82%	5%	9%	2%	0%	6%

	Strongly Agree	Agree	Disagree	Strongly Disagree
All students are treated the same, regardless of whether their parents are rich or poor.	76%	22%	2%	0%
	38%	46%	13%	3%
Boys and girls are treated equally well.	64%	29%	7%	0%
	31%	44%	19%	6%
This school provides instructional materials (e.g., textbooks, handouts) that reflect my cultual background, ethnicity, and identity.	42%	53%	4%	0%
	28%	54%	14%	3%



Adults working at this school treat all students respectfully.	68%	20%	5%	7%
	29%	49%	18%	5%
People of different cultural backgrounds, races, or ethnicities get along well at this school.	68%	27%	5%	0%
	40%	53%	6%	2%
Teachers understand my problems.	44%	44%	11%	0%
	19%	50%	24%	7%
Teachers are available when I need to talk with them.	40%	60%	0%	0%
	29%	61%	8%	2%
It is easy to talk with teachers at this school.	47%	47%	7%	0%
	25%	54%	17%	4%
My teachers help me feel good about myself.	68%	32%	0%	0%
	24%	54%	18%	4%
I feel respected by other students.	33%	62%	4%	0%
	23%	59%	14%	4%
If I am absent, there is a teacher or some other adult at school that will notice my absence.	73%	24%	2%	0%
	45%	50%	5%	1%
I regularly attend school-sponsored events, such as school dances, sporting events, student performances, or other school activities.	20%	57%	20%	2%
	23%	44%	25%	8%
I regularly participate in extra-curricular activities offered through this school, such as, school clubs or organizations, musical groups, sports teams, student government, or any other extra-curricular activities.	31%	42%	22%	4%
	30%	44%	20%	6%
At this school, students have lots of chances to help decide things like class activities and rules.	29%	58%	13%	0%
	19%	45%	28%	9%
I have lots of chances to be part of class discussions or activities.	58%	38%	4%	0%
	33%	57%	8%	2%
I feel like I belong.	68%	27%	5%	0%
	28%	53%	14%	5%
At this school, students talk about the importance of understanding their own feelings and the feelings of others.	51%	47%	2%	0%
	16%	43%	29%	12%
I am happy to be at this school.	80%	16%	4%	0%
	31%	50%	12%	7%



I feel like I am part of this school.	78%	20%	2%	0%
	30%	52%	13%	5%
I feel socially accepted.	62%	38%	0%	0%
	28%	54%	13%	5%
I feel safe at this school.	76%	24%	0%	0%
	34%	52%	10%	3%
I sometimes stay home because I don't feel safe at this school.	0%	0%	24%	76%
	4%	8%	37%	51%
Students at this school threaten to hurt other students.	2%	4%	33%	60%
	5%	22%	43%	29%
Students at this school steal money, electronics, or other valuable things while at school.	0%	2%	16%	82%
	3%	14%	45%	37%
Students at this school damage or destroy other students' property.	0%	2%	31%	67%
	4%	18%	49%	29%
Students at this school fight a lot.	0%	7%	29%	64%
	4%	15%	53%	28%
Students at this school are teased or picked on about their race or ethnicity.	0%	2%	16%	82%
	5%	13%	43%	39%
Students at this school are teased or picked on about their cultural background or religion.	0%	2%	18%	80%
	4%	13%	45%	38%
Students at this school are teased or picked on about their physical or mental disability.	2%	7%	20%	71%
	7%	18%	41%	33%
Students at this school are teased or picked on about their real or perceived sexual orientation.	2%	0%	20%	78%
	10%	22%	37%	31%
Students at this school are often bullied.	0%	9%	45%	45%
	6%	19%	53%	23%
Students at this school try to stop bullying.	41%	45%	14%	0%
	15%	48%	29%	8%
I know students who often spread mean rumors or lies about others at this school on the internet (i.e., Facebook™, email, and instant message).	7%	11%	34%	48%
	9%	23%	43%	26%



I know students who use/try alcohol or drugs while at school or school-sponsored events.	0%	0%	5%	95%
	9%	15%	33%	43%
I know students at this school who think it is okay to smoke cigarettes or vape.	0%	0%	5%	95%
	15%	24%	25%	36%
I know students at this school who think it is okay to get drunk.	0%	0%	7%	93%
	12%	19%	29%	40%
I know students at this school who think it is okay to try drugs.	0%	0%	7%	93%
	13%	20%	28%	40%
I know what to do if there is an emergency, natural disaster (tornado, flood) or a dangerous situation (e.g. violent person on campus) during the school day.	49%	47%	5%	0%
	30%	52%	12%	6%
If I hear about a threat to school or student safety, I would report it to someone in authority.	72%	26%	0%	2%
	40%	49%	8%	3%
The bathrooms in this school are clean.	43%	38%	17%	2%
	8%	43%	28%	20%
The temperature in this school is comfortable all year round.	40%	44%	13%	2%
	12%	36%	33%	19%
The school grounds are kept clean.	55%	43%	2%	0%
	17%	61%	17%	5%
I think that students are proud of how this school looks on the outside.	60%	36%	4%	0%
	19%	60%	17%	4%
Broken things at this school get fixed quickly.	44%	42%	13%	0%
	16%	52%	25%	7%
My teachers praise me when I work hard in school.	58%	42%	0%	0%
	18%	49%	26%	6%
My teachers give me individual attention when I need it.	53%	44%	2%	0%
	21%	61%	14%	3%
My teachers often connect what I am learning to life outside the classroom.	36%	49%	13%	2%
	14%	47%	31%	8%
The things I'm learning in school are important to me.	51%	47%	2%	0%
	19%	52%	20%	9%



My teachers expect me to do my best all the time.	67%	29%	4%	0%
	36%	55%	7%	2%
My teachers really care about me.	80%	20%	0%	0%
	24%	53%	19%	4%
I can talk to my teachers about problems I am having in class.	56%	40%	4%	0%
	25%	56%	15%	4%
I stop and think before doing anything when I get angry.	62%	29%	7%	2%
	25%	57%	14%	4%
I try to work out my disagreements with other students by talking to them.	47%	42%	11%	0%
	22%	61%	14%	3%
My teachers make it clear to me when I have misbehaved in class.	62%	36%	2%	0%
	29%	62%	7%	2%
Adults working at this school reward students for positive behavior.	53%	38%	9%	0%
	19%	49%	26%	6%
Adults working at this school help students develop strategies to understand and control their feelings and actions.	76%	20%	4%	0%
	23%	51%	21%	6%
School rules are applied equally to all students.	76%	22%	2%	0%
	27%	46%	17%	10%
Discipline is fair.	56%	29%	13%	2%
	21%	54%	16%	9%