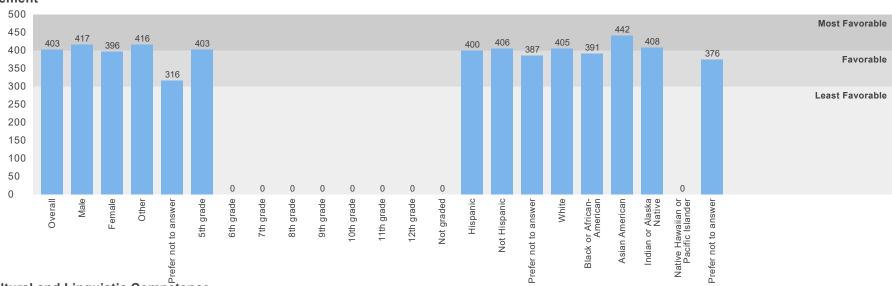


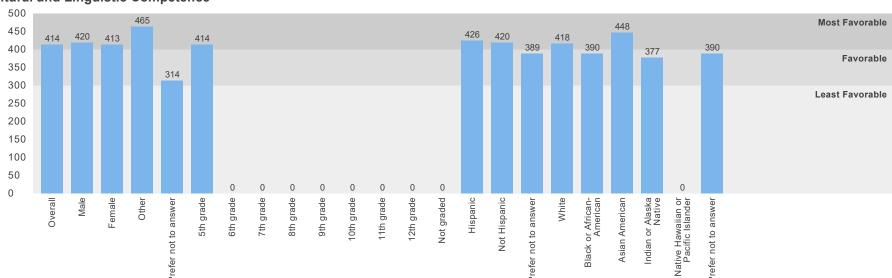
## **GLENMONT ES**

## Scale Scores by Demographic

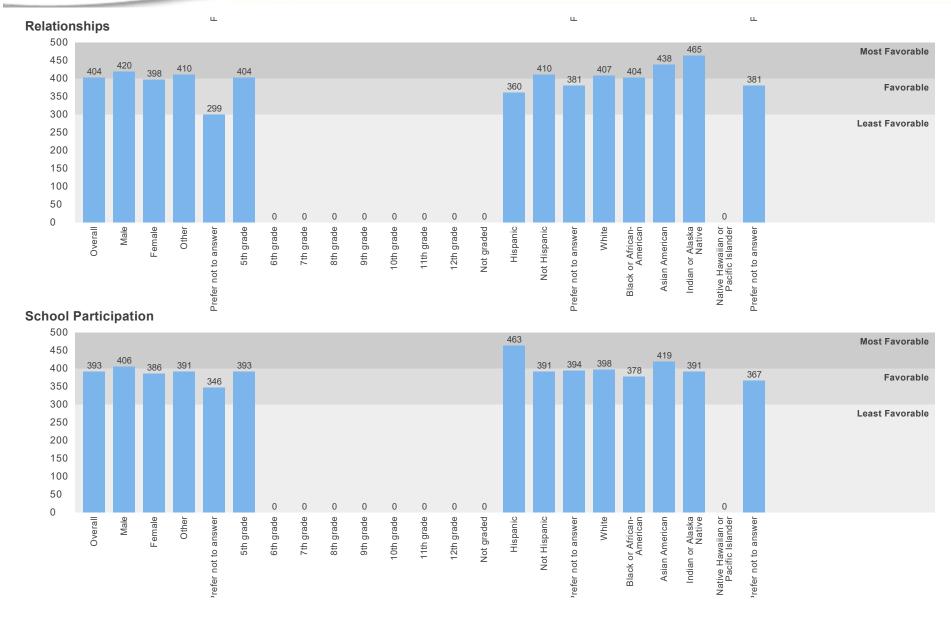




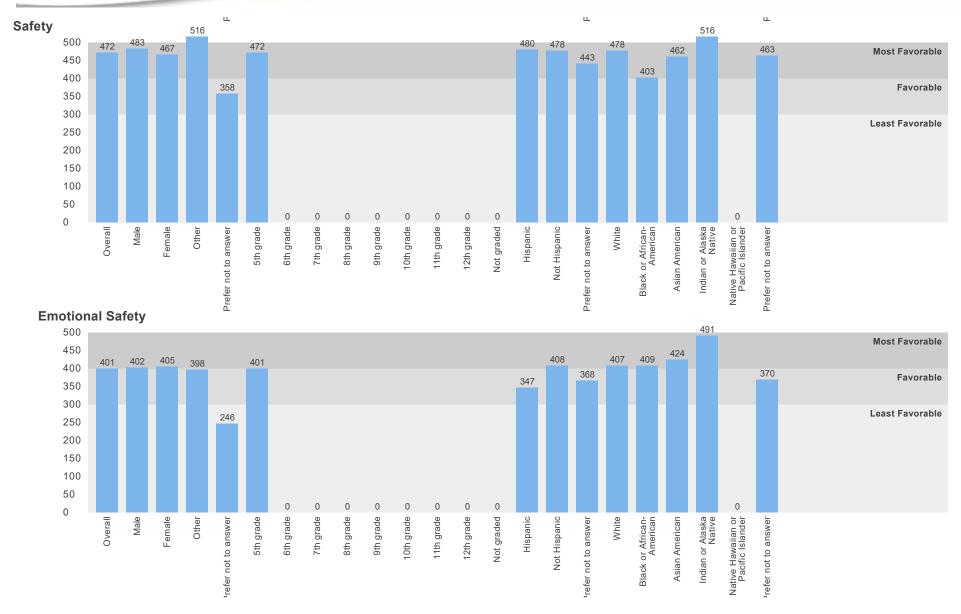
## Cultural and Linguistic Competence



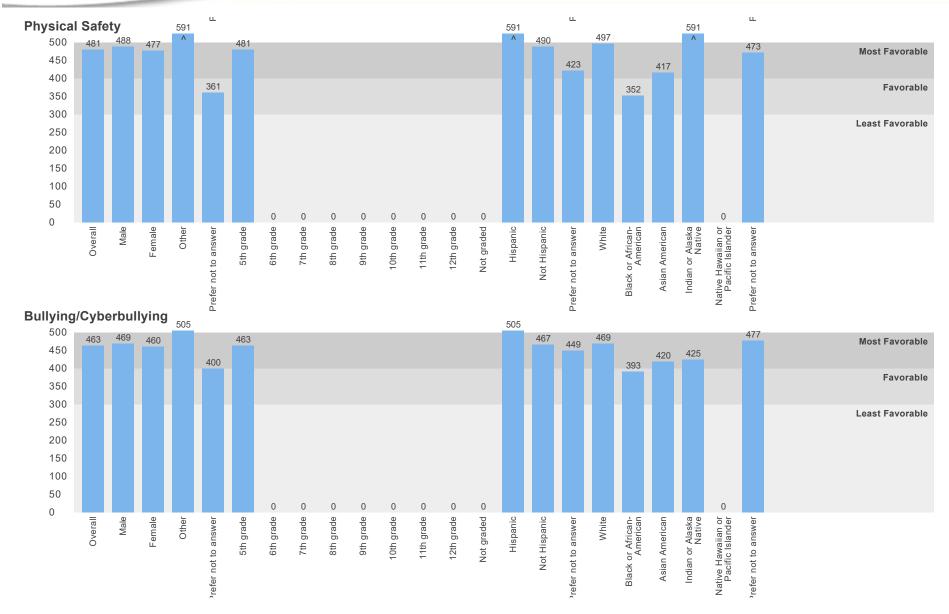




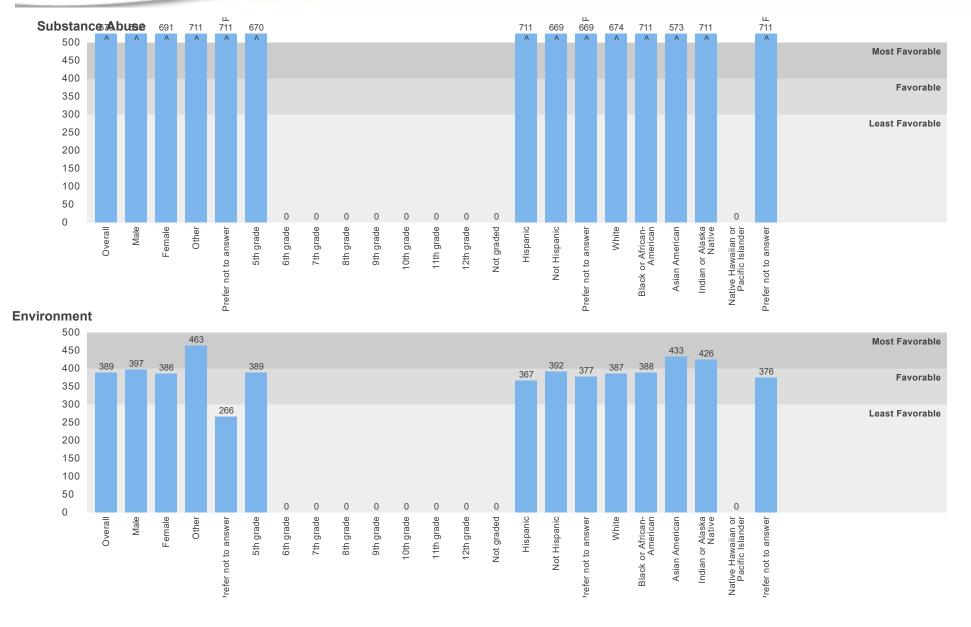




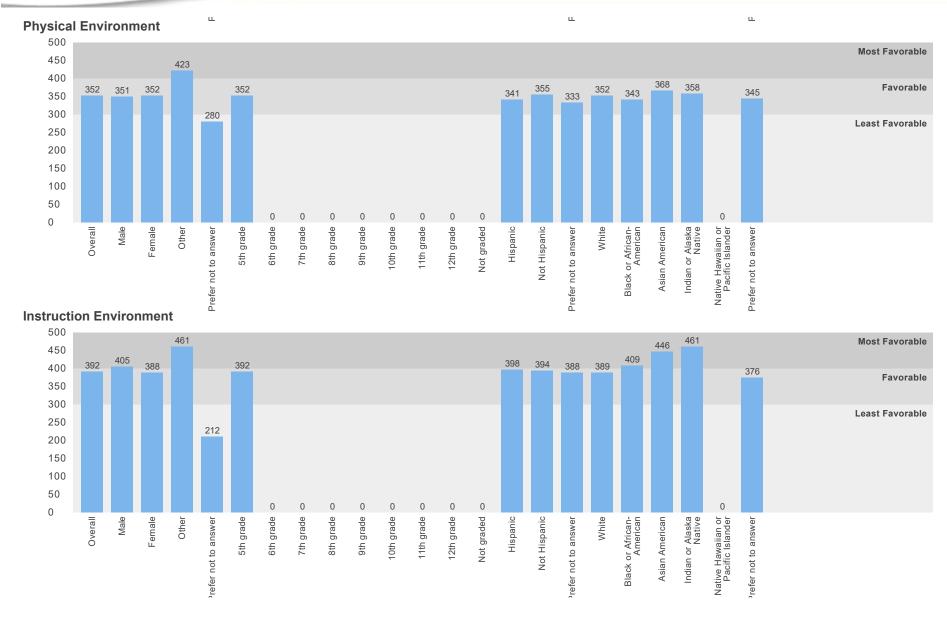




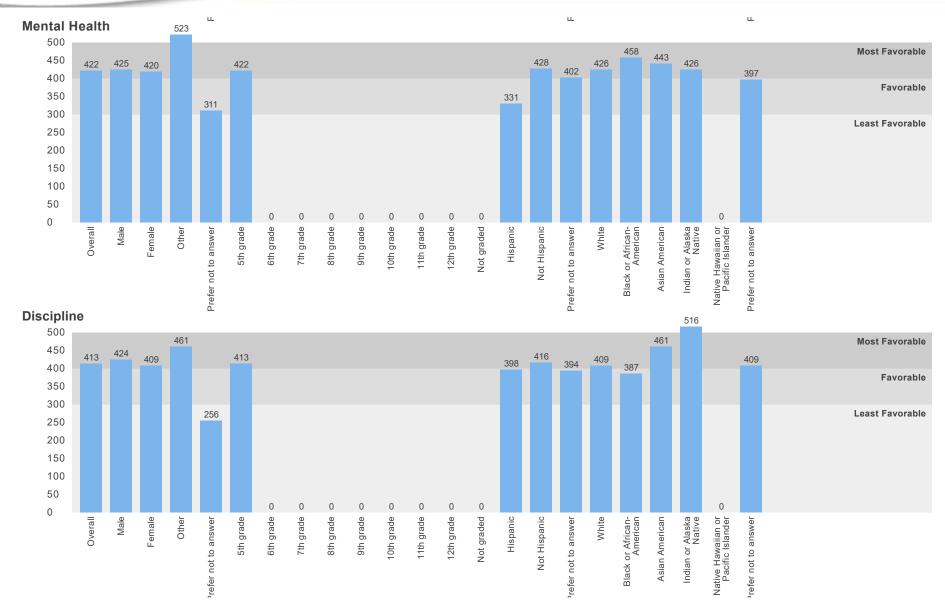














## **Number of Submissions: 57**

The top percentage is for this school, the bottom is for the district

|                         | Male | Female | Other | Prefer not to answer |
|-------------------------|------|--------|-------|----------------------|
| Are you male or female? | 37%  | 60%    | 2%    | 2%                   |
|                         | 49%  | 46%    | 2%    | 3%                   |

|   | 5th grade | 6th grade | 7th grade | 8th grade | 9th grade | 10th<br>grade | 11th<br>grade | 12th<br>grade | Not<br>graded |
|---|-----------|-----------|-----------|-----------|-----------|---------------|---------------|---------------|---------------|
| What grade are you currently in at this school? | 100%      | 0%        | 0%        | 0%        | 0%        | 0%            | 0%            | 0%            | 0%            |
|   | 12%       | 12%       | 11%       | 13%       | 13%       | 14%           | 13%           | 12%           | 0%            |

|                                       | Hispanic | Not Hispanic | Prefer not to answer |
|---------------------------------------|----------|--------------|----------------------|
| Are you of Hispanic or Latino origin? | 2%       | 84%          | 14%                  |
|                                       | 6%       | 84%          | 11%                  |

|                    | White | Black or<br>African-<br>American | Asian<br>American | Indian or<br>Alaska<br>Native | Native<br>Hawaiian or<br>Pacific<br>Islander | Prefer not to answer |
|--------------------|-------|----------------------------------|-------------------|-------------------------------|--|----------------------|
| What is your race? | 70%   | 4%                               | 11%               | 2%                            | 0%   | 18%                  |
|                    | 81%   | 5%                               | 9%                | 2%                            | 1%   | 7%                   |

|   | Strongly<br>Agree | Agree | Disagree | Strongly<br>Disagree |
|---|-------------------|-------|----------|----------------------|
| All students are treated the same, regardless of whether their parents are rich or poor.  | 56%               | 37%   | 7%       | 0%                   |
|   | 31%               | 50%   | 16%      | 3%                   |
| Boys and girls are treated equally well.  | 48%               | 41%   | 6%       | 6%                   |
|   | 23%               | 47%   | 25%      | 6%                   |
| This school provides instructional materials (e.g., textbooks, handouts) that reflect my cultual background, ethnicity, and identity. | 40%               | 53%   | 4%       | 4%                   |
|   | 25%               | 57%   | 15%      | 4%                   |



| Adults working at this school treat all students respectfully.  | 51% | 42% | 4%  | 4%  |
|---|-----|-----|-----|-----|
|   | 24% | 50% | 20% | 6%  |
| People of different cultural backgrounds, races, or ethnicities get along well at this school.  | 66% | 34% | 0%  | 0%  |
|   | 39% | 53% | 6%  | 1%  |
| Teachers understand my problems.  | 40% | 49% | 9%  | 2%  |
|   | 15% | 50% | 26% | 8%  |
| Teachers are available when I need to talk with them.   | 41% | 55% | 4%  | 0%  |
|   | 25% | 63% | 10% | 1%  |
| It is easy to talk with teachers at this school.  | 43% | 39% | 18% | 0%  |
|   | 21% | 55% | 20% | 4%  |
| My teachers help me feel good about myself.   | 49% | 46% | 5%  | 0%  |
|   | 20% | 53% | 22% | 4%  |
| I feel respected by other students.   | 27% | 64% | 9%  | 0%  |
|   | 20% | 59% | 17% | 4%  |
| If I am absent, there is a teacher or some other adult at school that will notice my absence.   | 70% | 28% | 2%  | 0%  |
|   | 39% | 53% | 6%  | 1%  |
| I regularly attend school-sponsored events, such as school dances, sporting events, student performances, or other school activities.   | 37% | 53% | 11% | 0%  |
|   | 26% | 48% | 19% | 6%  |
| I regularly participate in extra-curricular activities offered through this school, such as, school clubs or organizations, musical groups, sports teams, student government, or any other extra-curricular activities. | 46% | 46% | 7%  | 2%  |
|   | 31% | 45% | 18% | 6%  |
| At this school, students have lots of chances to help decide things like class activities and rules.  | 11% | 49% | 32% | 9%  |
|   | 13% | 43% | 33% | 11% |
| I have lots of chances to be part of class discussions or activities.   | 56% | 37% | 7%  | 0%  |
|   | 28% | 61% | 9%  | 1%  |
| I feel like I belong.   | 61% | 32% | 4%  | 4%  |
|   | 26% | 53% | 15% | 6%  |
| At this school, students talk about the importance of understanding their own feelings and the feelings of others.  | 29% | 57% | 11% | 4%  |
|   | 13% | 42% | 33% | 11% |
| I am happy to be at this school.  | 65% | 26% | 5%  | 4%  |
|   | 25% | 50% | 16% | 8%  |
|   |     |     | İ   | i   |



| I feel like I am part of this school.   | 56% | 40% | 2%  | 2%  |
|---|-----|-----|-----|-----|
|   | 25% | 55% | 15% | 5%  |
| I feel socially accepted.   | 51% | 46% | 2%  | 2%  |
|   | 25% | 56% | 14% | 5%  |
| I feel safe at this school.   | 63% | 30% | 5%  | 2%  |
|   | 32% | 57% | 9%  | 3%  |
| I sometimes stay home because I don't feel safe at this school.   | 2%  | 9%  | 25% | 65% |
|   | 2%  | 7%  | 39% | 52% |
| Students at this school threaten to hurt other students.  | 4%  | 7%  | 32% | 57% |
|   | 5%  | 23% | 46% | 26% |
| Students at this school steal money, electronics, or other valuable things while at school.   | 2%  | 2%  | 12% | 84% |
|   | 3%  | 15% | 48% | 34% |
| Students at this school damage or destroy other students' property.   | 2%  | 4%  | 23% | 72% |
|   | 4%  | 21% | 48% | 27% |
| Students at this school fight a lot.  | 4%  | 12% | 33% | 51% |
|   | 4%  | 19% | 53% | 23% |
| Students at this school are teased or picked on about their race or ethnicity.  | 2%  | 5%  | 14% | 79% |
|   | 4%  | 14% | 46% | 35% |
| Students at this school are teased or picked on about their cultural background or religion.  | 2%  | 2%  | 23% | 73% |
|   | 4%  | 14% | 47% | 35% |
| Students at this school are teased or picked on about their physical or mental disability.  | 2%  | 7%  | 26% | 65% |
|   | 7%  | 21% | 42% | 30% |
| Students at this school are teased or picked on about their real or perceived sexual orientation.   | 4%  | 4%  | 14% | 79% |
|   | 9%  | 25% | 38% | 28% |
| Students at this school are often bullied.  | 2%  | 11% | 33% | 54% |
|   | 6%  | 20% | 53% | 21% |
| Students at this school try to stop bullying.   | 35% | 51% | 11% | 4%  |
|   | 12% | 47% | 33% | 9%  |
| I know students who often spread mean rumors or lies about others at this school on the internet (i.e., Facebook™, email, and instant message). | 9%  | 14% | 30% | 47% |
|   | 10% | 25% | 42% | 23% |



| 4%  | 0%  | 4%   | 93%  |
|-----|---|--|--|
| 9%  | 18%   | 32%  | 41%  |
| 4%  | 0%  | 4%   | 93%  |
| 15% | 24%   | 25%  | 35%  |
| 4%  | 0%  | 4%   | 93%  |
| 15% | 22%   | 27%  | 36%  |
| 4%  | 0%  | 4%   | 93%  |
| 14% | 22%   | 27%  | 37%  |
| 51% | 37%   | 12%  | 0%   |
| 28% | 53%   | 14%  | 5%   |
| 60% | 32%   | 5%   | 4%   |
| 36% | 50%   | 11%  | 3%   |
| 5%  | 34%   | 39%  | 21%  |
| 7%  | 39%   | 32%  | 22%  |
| 19% | 51%   | 21%  | 9%   |
| 11% | 40%   | 30%  | 19%  |
| 30% | 54%   | 16%  | 0%   |
| 14% | 67%   | 16%  | 4%   |
| 37% | 56%   | 5%   | 2%   |
| 15% | 61%   | 19%  | 6%   |
| 21% | 53%   | 21%  | 5%   |
| 13% | 49%   | 29%  | 9%   |
| 32% | 47%   | 12%  | 9%   |
| 15% | 49%   | 29%  | 7%   |
| 47% | 40%   | 7%   | 5%   |
| 18% | 63%   | 16%  | 4%   |
| 33% | 47%   | 16%  | 4%   |
| 12% | 47%   | 33%  | 8%   |
| 53% | 37%   | 11%  | 0%   |
| 17% | 51%   | 24%  | 8%   |
|     | 9%  4% 15%  4% 15%  4% 14%  51% 28%  60% 36%  5% 7%  19% 11%  30% 14%  37% 15%  21% 13%  32% 15%  47% 18%  33% 12%  53% | 9%       18%         4%       0%         15%       24%         4%       0%         15%       22%         4%       0%         14%       22%         51%       37%         28%       53%         60%       32%         36%       50%         5%       34%         7%       39%         19%       51%         11%       40%         30%       54%         14%       67%         37%       56%         15%       61%         21%       53%         13%       49%         47%       49%         47%       40%         18%       63%         33%       47%         12%       47%         53%       37% | 9%       18%       32%         4%       0%       4%         15%       24%       25%         4%       0%       4%         15%       22%       27%         4%       0%       4%         14%       22%       27%         51%       37%       12%         28%       53%       14%         60%       32%       5%         36%       50%       11%         5%       34%       39%         7%       39%       32%         19%       51%       21%         11%       40%       30%         30%       54%       16%         14%       67%       16%         37%       56%       5%         15%       61%       19%         21%       53%       21%         13%       49%       29%         47%       12%       29%         47%       12%       29%         47%       40%       7%         18%       63%       16%         12%       47%       33%         47%       16%         < |



| My teachers expect me to do my best all the time.  | 56% | 32% | 9%  | 4%  |
|--|-----|-----|-----|-----|
|  | 35% | 57% | 7%  | 1%  |
| My teachers really care about me.  | 56% | 40% | 4%  | 0%  |
|  | 21% | 56% | 18% | 5%  |
| I can talk to my teachers about problems I am having in class.   | 56% | 40% | 2%  | 2%  |
|  | 22% | 60% | 15% | 3%  |
| I stop and think before doing anything when I get angry.   | 30% | 59% | 11% | 0%  |
|  | 21% | 60% | 16% | 4%  |
| I try to work out my disagreements with other students by talking to them.   | 42% | 49% | 7%  | 2%  |
|  | 19% | 63% | 15% | 3%  |
| My teachers make it clear to me when I have misbehaved in class.   | 46% | 46% | 7%  | 2%  |
|  | 23% | 65% | 10% | 2%  |
| Adults working at this school reward students for positive behavior.   | 40% | 47% | 11% | 2%  |
|  | 14% | 48% | 30% | 7%  |
| Adults working at this school help students develop strategies to understand and control their feelings and actions. | 67% | 30% | 4%  | 0%  |
|  | 19% | 52% | 24% | 6%  |
| School rules are applied equally to all students.  | 68% | 21% | 2%  | 9%  |
|  | 24% | 44% | 22% | 11% |
| Discipline is fair.  | 42% | 39% | 14% | 5%  |
|  | 17% | 55% | 20% | 8%  |